SPECTRUM HEALTH



Laboratory Catalog Tutorial

Spectrum Health Laboratory Services

2017



The Lab Catalog is more than a list of tests!

It includes:

- Specimen collection requirements
- Special information
- Quick reference and educational guides
- Special collection forms and requisitions
- Critical values, reflexes and panel information



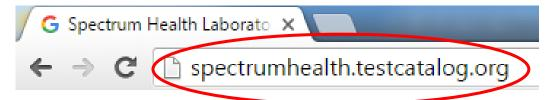
The Lab Catalog is more than a list of tests!

Specimen collection requirements are updated in real-time, so you never have to worry about outdated information!

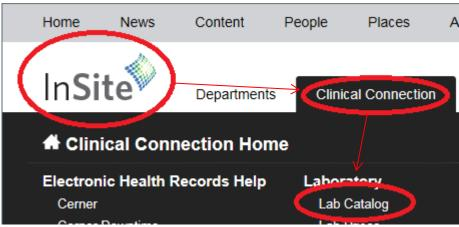
Special information located right at the top of the screen, for tricky tests that can save you and the patient trouble!



Externally: Go to spectrumhealth.testcatalog.org




■ Internally: Go to InSite→Clinical Connections→ Lab Catalog



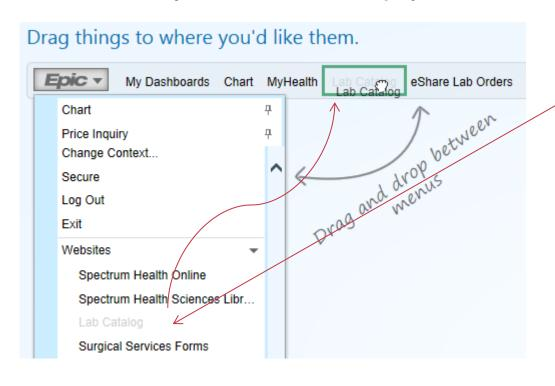


Internally EPIC – Set up your tool bar





Internally EPIC – Set up your tool bar

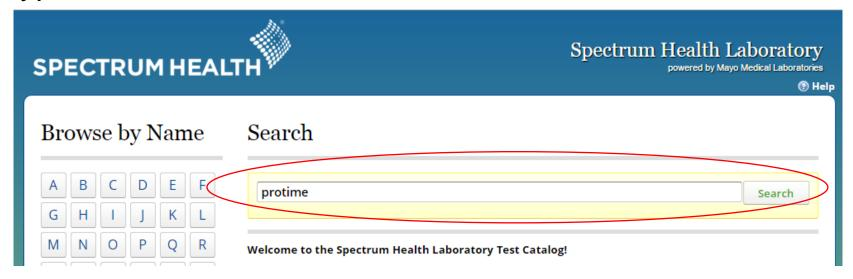


Click on lab catalog Drag and drop to the tool bar.





- Use the search box to find your test.
 - You can use the test name, an alias, test code, even Epic order code!
- Type in the search box and click Search or hit enter.





Choose your test





Find this information easily within the test

- Test Name
- Test Code
- Important Notes
- Additional Test codes
- Specimen Requirements
 - Specimen Type
 - Container/Tube
 - Volume
 - Minimum Volume
 - Collection Instructions
- Special Instructions

Prothrombin Time (PT with INR)

Test Code 8434

🗓 Important Note

Specimen tube must be full. The ratio of blood to anticoagulant is critical. Increased or decreased volumes of anticoagulant will cause erroneous results.

Additional Test Codes

CDM: 4098434 Epic: LAB320 Interface: 10059 MayoAccess: SHO8434

Specimen Requirements

Specimen Type: Platelet Poor Plasma

Container/Tube: Blue top (3.2% Sodium Citrate)
Volume: 4.5 mL Whole Blood (Tube must be full)

Minimum volume: 1.8 mL Whole Blood (Tube must be full)

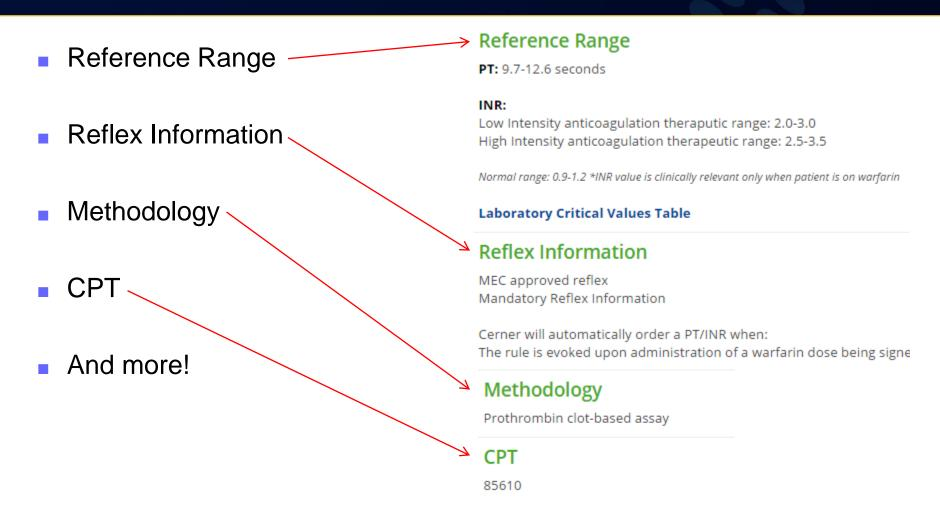
Collection Instructions: Draw blood in 1 Blue top (3.2% Sodium Citrate) tube. Tube must be properly filled. Specimen should be tested within 24 hours. If plasma is not tested within 24 hours of collection, aliquot in 1-2 plastic tubes with a minimum of 0.5 mL plasma in each tube and freeze immediately. Please indicate anticoagulant therapy. If PT is drawn in conjunction with APTT use APTT specimen requirements for handling instructions.

Special Instructions

INR value is clinically relevant ONLY when patient is on warfarin. To obtain a hemostasis plasma sample, centrifuge the capped specimen tube at a speed and time required to consistently produce platelet-poor plasma (platelet count < 10,000/uL). The centrifugal speed and duration to accomplish this must be established by the individual laboratory. Our laboratories use centrifuges at 3,000 to 4,000 rpm for ten minutes or higher speed and shorter duration centrifuges.



Find this information easily within the test (cont.)





Resources and Reference Material

Some tests also include resources and reference material

For example if you look at test #47, Pap Test – No Reflex HPV

It has a "Resources" section on the left that contains information pertinent to that test and includes:

- Journal Articles
- Patient Handouts
- Reference Material
- Detailed Collection Instructions
- Memos

Resources

Cytology Test Listing →

Screening Guides for Cervical Cancer Mar. 2012 →

ACOG Practice Bulletin No. 109, Dec. 2009 →

ASCCP Consensus Guidelines Mar. 2013 →

Patient Handout Well Woman Exam Pamphlet →

ACOG FAQ (FAQ085) →

ASCCP Algorithms Apr. 2013 →

ASCCP Website →

Hologic: Appropriate Use of Lubricant for Pap Collection Letter →

Pap Test - No

Additional Test Co

CDM: Not available

Epic: LAB4

MayoAccess: Not availab

Specimen Require

Gynecological Collection Includes vaginal/cervical suggestions for adequate

- Patient should avoid (
- Do Pap smear prior to
- Visualize entire cervix
- Do ectocervical scrapi caused by brush.
- Small amounts of bloevaluation.
- Use of lubricating jelly the resource section t
- Do not use wooden c

Thin Prep Pap Test Colle



More resources available to you!

Along with test specific resources, there is also another set of links on the left side.

These links will appear on the front page and also on every test page.

This section contains general guides, reference materials, educational information and patient handouts.

LAB COMMUNICATIONS

- Laboratory News
- Laboratory Memos
- Annual Letter to Physicians

COLLECTION & HANDLING

- Forms & Requisitions
- Collection Quick Guides
- Referral/Sendout Guide
- Collection Guide Outpatient
- Collection Guide Inpatient
- Specimen Labeling
- Microtainer Labeling
- Quality Specimens = Quality Results
- Specimen Bags and Lockbox
- Delivery from Home Health Entities

SPECIAL COLLECTION FORMS

- Additional/Add-on Test
- Blood Bank Specimen
- Hydrogen Breath Test
- Kidney Stone Analysis
- One Hour Gestational Blood

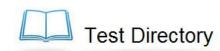


Keep up-to-date on all of the new, discontinued and updated tests and specimen collections, along with other important information in our monthly newsletter. Just look under Laboratory Communications.



Spectrum Health Regional Laboratory

Discontinues Influence Penid Antigen Testing





Under Collection and Handling, you'll find a link to

- Forms and Requisitions
- Collection Quick Guides
- Labeling Guides
- Transport and Drop-off Guides



For example under Collection Quick Guides is our Microbiology Collection Quick Guide. This is a one page (front and back) guide that has specimen type, test to order and a photo of the collection device.

	ise to collect a Microbiology a	nd Virology Specimen?	SPECTRUM HEALTH
Specimen Type	General Test Associated	Collection	Photo Photos for reference. Always check labels
Swab A submission of a fluid, tissue or biopsy is preferred	Anaerobe culture Genital Culture Wound Culture Wound Culture Bordetella pertussis PCR Ciprofloxacin Screen	eSwab™ - Standard Tip Swab OR eSwab™ - Mini Tip Swab (preferable for pediatric and nasopharyngeal collection.) (Directions: Remove tube from wrapper. Label with patient information. Remove swab aseptically and collect sample. Place the swab in the tube so that it reaches to the	ES SERIO SERIOR
over swabs. See below for viral specimen swab collection. See other side for tissue collection.	Fungal Culture - not hair, skin nail (oral or genital swab) Group B Strep, PCR (GBS) Group B Strep, Penicillin Allergy PCR Staph. aureus Screen Strep A Screen (Vag/Crvx)	bottom. Break off the swab at edge of tube at the molded mark. Screw cap on the tube tightly and send tube with swab inside to Laboratory) Please indicate source of specimen. Swabs are not appropriate for AFB Cultures	eSwab™ eSwab™ Standard Tip (Top, white cap) Mini Tip (Bottom, blue cap)
l	Strep A Rapid	Use the swab provided in the kit	
Swab Throat	Strep A Screen, Culture if Negative	eSwab™ - Standard Tip Swab OR eSwab™ - Mini Tip Swab (preferable for pediatric and nasopharyngeal collection.)	eswith tracer 5
	Strep A Screen, Culture if Negative Throat Culture	eSwab™ - Standard Tip Swab OR	OS with tenner 5
	Strep A Screen, Culture if Negative	eSwab™ - Standard Tip Swab OR eSwab™ - Mini Tip Swab (preferable for pediatric and nasopharyngeal collection.)	MFH make in to spend a Strawer to



Special Collection Forms for Patient Home Collection

- Urine Collection
- Stool Collection
- Sputum Collection

Ready to print and hand to the patient!



- CLIA, CAP, and The Joint Commission Licenses
- Laboratory Services and Polices
- Panel, Reflex and Critical Value Guides
- Links to our outpatient draw sites and our reference labs



Available On Your Smartphone Too!

We are currently working on a smartphone app but the catalog is available using the web browser* on your phone.

Just type in spectrumhealth.testcatalog.org in the URL!

Be sure to save it to your favorites!





Remember to check the catalog!

- It Saves Time no more waiting in a call queue for answers to your questions!
- Saves patients from being redrawn due to collection or order errors.



For questions or other inquiries please contact:

- Via Phone, Laboratory Call Center: 616.774.7721
- Via Email: <u>LaboratoryServices@spectrumhealth.org</u>

Thank you for choosing Spectrum Health Laboratory!

SPECTRUM HEALTH