Quick and Easy Colorectal Cancer Screening at Home

Protect yourself from colorectal cancer. This is your Fecal Immunochemical Test or FIT kit—a quick and easy way to test for colorectal cancer at home.

When should you do this test?

You can do this test the next time you have a bowel movement. But if there's any blood when you have a bowel movement, please wait until the bleeding has stopped to do this test.

What's in this kit?



tissue paper

(folded)





absorbent

shipping

BIOHAZARD Plastic biohazard



Instruction sheet



Return

envelope

For a video demonstration of how to use this kit, please click on the QR code

pad



3. Twist and lift

the cap on the

sample bottle.

in the bottle.

We need it for

the test.


Keep the liquid

Step 1. Collect Your Sample

1. Unfold the collection paper.

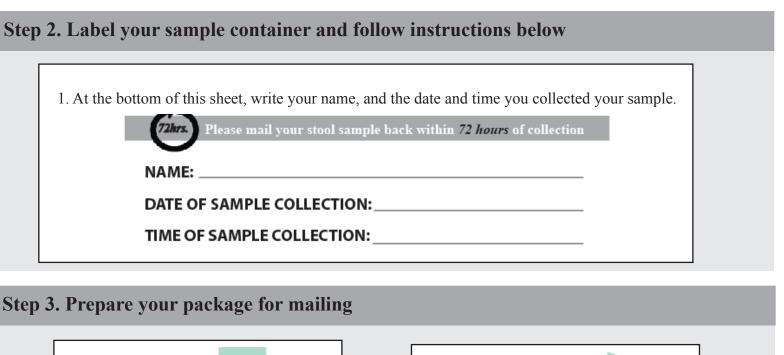
2. Lay the collection paper flat inside your toilet on top of the water. Have a bowel movement on top of the paper.


4. Scrape the stool with the sample probe a few times to cover the grooved tip sample of the probe.



bag

5. Push the probe back into the sample bottle until the cap clicks. (Collection paper will flush easily.)






LAST NAME, FIRST NAME: _____ DATE (MM/DD/YYYY) OF SAMPLE COLLECTION:

TIME OF SAMPLE COLLECTION:

© Copyright April 2019, Polymedco CDP, LLC. PNXXXXX-00

X26218 (8/21)



Please mail your stool sample back within 72 hours of collection



please circle

Exp. Date. (Lab Use Only)